

SYLLABUS

General information

Course title:	Managing fire protection using computers		
ISVU ¹ course code:	165910, 83319		
Studies in which the course is taught:	Specialist graduate professional study: Fire protection		
Course Instructor:	Damir Kralj, PhD, senior lecturer		
Course Assistant:	Vedran Jurac, M.Inf., instructor		
ECTS credits:	6		
Semester of the course execution:	II. semester		
Academic year:	2018/2019		
Exam prerequisites:	no		
Lectures are given in a foreign language:	yes		
Aims:	The aim of the course is to train students that through the analysis of the		
	basic methods and procedures of introduction and / or expansion of		
	computer supported information systems proactively acting within their		
	future work environment		

Course

Course structure	Number of contact hours per week:	Number of contact hours per semester:	Student's requirements by type of teaching:
Lectures:	2	30	attendence 80%
Tutorials:			
Practical (lab) sessions:	3	45	attendance 80%
Seminars:			
Field work:			
Other:			
TOTAL:	5	75	

Monitoring of students' work, knowledge evaluation and learning outcomes

	LEARNING OUTCOMES	FACTORS AFFECTING THE	MAXIMUM
(Define exactly six learning outcomes)	(upon completion of the course the student should be able to:)	GRADE (e.g. term paper, practical work, presentation,)	NUMBER OF POINTS PER FACTOR
	I1: Explain the main reasons for the introduction of a computer supported information systems in business systems.	Exam	Coloquium of exercises –
	I2: Present the basic methods for analysis and design of information systems	Coloquium	30 points Class att.and
	I3: Classify the possible risk and success factors in implementation of new information systems	Term paper	activity – 10 points
	I4: Distinguish basic data modelling methods	Coloquium	Term paper- 30 points
	I5: Estimate the types of harmful effects and the ways of their prevention	Term paper	Oral exam - 30 points
	I6: Illustrate the methods of selecting the software, computer and network support of information system.	Exam	oo pomto j
Alternative formation of	or alternative formation of the grade: I1 - I6 Successful presentation of term paper with active discussion – up to 30% of		TOTAL: 100 points

1 ISVU – Information System of Higher Education Institutions in Croatia



SYLLABUS

the grade (I1 – I6)	the final grade (alternative for oral exam)
Students' competencies	Students will be able to successfully apply the acquired knowledge for the user design and improvement of planned and / or started projects of computerization and identify possible risk factors and failure in their work environment. Based on the knowledge acquired in class and successfully worked out exercises tasks, students will gain general and professional competence for independent application of widely available software tools (MS Excel, MS Access, MS Visio) for the independent development of handy computer-driven records to help them work in their work environmental protection (EP) and fire protection (FP), as well as for preparation of the existing data to be more easily usable in the newly introduced information system. Students will become familiar with the capabilities of some of commercially available versions of the software for managing of FP (e.g. EVIZ, WebZNR).

Prerequisites for course approval (lecturer's signature):	Class and exwrcises attendance a minimum of 80%, passed the colloquium of exercises and rated term paper.
Prerequisites for taking exams:	Passed colloquium of exercises and rated term paper
Grading scale:	(According to the Regulations on student assessment of Karlovac University of Applied Sciences, Article 9, Paragraph 5) 90-100 - excellent (5) (A) 80 to 89.9 - very good (4) (B) 65 to 79.9 - good (3) (C) 60 to 64.9 - sufficient (2) (D) 50 to 59.9 - sufficient (2) (E) 0 to 49.9 - fail (1) (F)

ECTS structure

ECTS credits allocated to the course reflect the total burden to the student during adoption of the course content. Total contact hours, relative gravity of the content, effort required for exam preparation, as well as, every other possible burden are taken in account:						
Attendance (active paperTerm paperCompositionPresentationContinuous assessment and evaluationPractical work						
0.6	1.8	[[[[
Independent work	Project	Written exam	Oral exam	Other		
		[1.8]	1.8			

Week	Lectures topics/units and learning outcomes:	Tutorials topics/units and learning outcomes:	
1.	Introduction to the course, definitions of basic terms: I1	Introduction to equipment in the computer cabinet and the rules of behaviour while performing the exercises, content analysis exercises, the basics of using the available hardware and software support: I1	
2.	Analysis of the relationship between existing business (BS) and the planned information system (IS): I1	Microsoft Excel: making simple records, data formatting, sort and search and browsing of tables inside of workbook: I1	
3.	Basic principles, methods and techniques of planning and designing the IS: I2	Microsoft Excel: automation of data entry, standardized data exchange with other software tools and databases: I2	
4.	Comparison of the most commonly used methodologies for planning and design of	Microsoft Visio: presentation of the working environment, introduction of templates, design the	



SYLLABUS

	IS: I2	work area (page): I2	
5.	The roles and tasks of the participants in the planning and design of IS: I2	Microsoft Visio: designing of organizational charts: I2	
6.	The analysis of potential risk and success factors in implementing of new IS: I3	Microsoft Visio: designing of E-R diagrams: I2	
7.	The basics of workflow and data modelling methods; Comparison entity – object: I4	Microsoft Access: presentation of the working environment, organization and review of development tools: I4	
8.	Design of E-R diagrams; Application of MS Visio software: I4	Microsoft Access: design of data tables (intension, extension): I4	
9.	Analysis of the most common types of entities within an IS; Attributes and their domains: I4	Microsoft Access: import data from other software tools, normalization of the spreadsheet records imported from MS Excel: I4	
10.	Basics of databases (relational, object, XML); Application MS Access software: I4	Microsoft Access: relationships and referential integrity: I3	
11.	Methods of normalization of the relational databases: I4	Microsoft Access: design of screen forms for entering, viewing and deleting data: I4	
12.	Selection of software, computer and network support of the new IS: I6	Microsoft Access: design of various types of SQL queries: I4	
13.	Protection of information systems against data loss and external harmful influences: I5	Microsoft Access: formatting reports and printouts: I4	
14.	Specifics of information subsystems for management of SW, EP and the FP inside of the information system of an company; Analysis of the strategic and tactical elements: I2 , I4 , I6	Training for preliminary exam: I4	
15.	Review of the possibilities of some commercially available versions of the software for management of SW, EP and FP: I6	Coloquium: Preliminary exam: I2, I3, I4	

References

REFERENCES (compulsory/additional):

Compulsory: Kralj, D., Upravljanje ZNR i ZOP primjenom računala, Interna elektronička skripta, 2013. Strahonja, V., Varga, M., Pavlić, M., Projektiranje informacijskih sustava – Metodološki priručnik, Zavod za informatičku djelatnost Hrvatske i INA - INFO, Zagreb, 1992. Roller, D., Informatički priručnik, Informator, Zagreb, 1996. ITdesk.Info, Microsoft Office 2010, ODRAZI, Zagreb, 2011. ITdesk.Info, Računalna sigurnost, CARNET, Zagreb, 2011.

Additional:

Fertalj, K., Kalpić, D., Projektiranje informacijskih sustava, Sveučilište u Zagrebu, FER – ZPR, 2006. Luić, Lj., Informacijski sustavi Veleučilište u Karlovcu, Karlovac, 2009. EVIZ, <u>www.zitel.hr</u>, ZITEL, Zagreb WebZNR, <u>www.linijakoda.hr</u>, Zagreb

Exams for the academic year: <u>2018/2019</u>

According to the schedule of exams for academic year 2018/2019			
	According to the schedule of exams for academic year 2018/2019		



SYLLABUS

1. Course Instructor/Lecturer:	Damir Kralj, PhD, senior lecturer
e-mail:	damir.kralj©vuka.hr
Office hours / Consultations:	Thursdays 17.00-18.00, kab. 223
2. Course Instructor/Lecturer:	Vedran Jurac, M.Inf., instructor
e-mail:	jurac.vedran@gmail.com
Office hours / Consultations:	-



SYLLABUS

General information

Course title:	Managing safety at work using computers		
ISVU ¹ course code:	171332, 83286		
Studies in which the course is taught:	Specialist graduate professional study: Safety at work		
Course Instructor:	Damir Kralj, PhD, senior lecturer		
Course Assistant:	Vedran Jurac, M.Inf., instructor		
ECTS credits:	7		
Semester of the course execution:	III. semester		
Academic year:	2018/2019		
Exam prerequisites:	no		
Lectures are given in a foreign language:	yes		
Aims:	The aim of the course is to train students that through the analysis of the basic methods and procedures of introduction and / or expansion of computer supported information systems proactively acting within their future work environment.		

Course

Course structure	Number of contact hours per week:	Number of contact hours per semester:	Student's requirements by type of teaching:
Lectures:	2	30	attendence 80%
Tutorials:			
Practical (lab) sessions:	3	45	attendance 80%
Seminars:			
Field work:			
Other:			
TOTAL:	5	75	

Monitoring of students' work, knowledge evaluation and learning outcomes

(Define exactly six learning outcomes)	LEARNING OUTCOMES (upon completion of the course the student should be able to:)	FACTORS AFFECTING THE GRADE (e.g. term paper, practical work, presentation,)	MAXIMUM NUMBER OF POINTS PER FACTOR	
	I1: Explain the main reasons for the introduction of a computer supported information systems in business systems.	Exam]	Coloquium of exercises –	
	I2: Present the basic methods for analysis and design of information systems	Coloquium	30 points Class att.and	
	I3: Classify the possible risk and success factors in implementation of new information systems	Term paper	activity – 10 points	
	I4: Distinguish basic data modelling methods	Coloquium	Term paper- 30 points	
	I5: Estimate the types of harmful effects and the ways of their prevention	Term paper	Oral exam - 30 points	
	I6: Illustrate the methods of selecting the software, computer and network support	Exam	50 points	
Alternative	or alternative formation of the grade: I1 -	16	TOTAL: 100	

1 ISVU – Information System of Higher Education Institutions in Croatia



SYLLABUS

formation of the grade (I1 – I6)	Successful presentation of term paper with active discussion – up to 30% of the final grade (alternative for oral exam)points
Students' competencies	Students will be able to successfully apply the acquired knowledge for the user design and improvement of planned and / or started projects of computerization and identify possible risk factors and failure in their work environment. Based on the knowledge acquired in class and successfully worked out exercises tasks, students will gain general and professional competence for independent application of widely available software tools (MS Excel, MS Access, MS Visio) for the independent development of handy computer-driven records to help them work in their work environmental protection (EP) and fire protection (FP), as well as for preparation of the existing data to be more easily usable in the newly introduced information system. Students will become familiar with the capabilities of some of commercially available versions of the software for managing of SW, EP and FP (e.g. EVIZ, WebZNR).

Prerequisites for course approval (lecturer's signature):	Class and exwrcises attendance a minimum of 80%, passed the colloquium of exercises and rated term paper.
Prerequisites for taking	Passed colloquium of exercises and rated term paper
exams:	
Grading scale:	 (According to the Regulations on student assessment of Karlovac University of Applied Sciences, Article 9, Paragraph 5) 90-100 - excellent (5) (A) 80 to 89.9 - very good (4) (B) 65 to 79.9 - good (3) (C) 60 to 64.9 - sufficient (2) (D) 50 to 59.9 - sufficient (2) (E) 0 to 49.9 - fail (1) (F)

ECTS structure

Letis structure					
ECTS credits allocated to the course reflect the total burden to the student during adoption of the course content. Total contact hours, relative gravity of the content, effort required for exam preparation, as well as, every other possible burden are taken in account:					
Attendance (active participation)	(active paper composition resentation continuous assessment and				
0.7	2.1	[[[[
Independent work	Project	Written exam	Oral exam	Other	
[]	[]	2.1	2.1	[]	

Week	Lectures topics/units and learning outcomes:	Tutorials topics/units and learning outcomes:	
1.	Introduction to the course, definitions of basic terms: I1	Introduction to equipment in the computer cabinet and the rules of behaviour while performing the exercises, content analysis exercises, the basics of using the available hardware and software support: I1	
2.	Analysis of the relationship between existing business (BS) and the planned information system (IS): I1	Microsoft Excel: making simple records, data formatting, sort and search and browsing of tables inside of workbook: I1	
3.	Basic principles, methods and techniques of planning and designing the IS: I2	Microsoft Excel: automation of data entry, standardized data exchange with other software tools and databases: I2	
4.	Comparison of the most commonly used	Microsoft Visio: presentation of the working	



SYLLABUS


-	· ·	
	methodologies for planning and design of	environment, introduction of templates, design the
	IS: I2	work area (page): I2
5.	The roles and tasks of the participants in	Microsoft Visio: designing of organizational charts: I2
	the planning and design of IS: I2	
6.	The analysis of potential risk and success	Microsoft Visio: designing of E-R diagrams: I2
	factors in implementing of new IS: I3	
7.	The basics of workflow and data modelling	Microsoft Access: presentation of the working
	methods; Comparison entity – object: I4	environment, organization and review of
		development tools: I4
8.	Design of E-R diagrams; Application of MS	Microsoft Access: design of data tables (intension,
	Visio software: I4	extension): I4
9.	Analysis of the most common types of	Microsoft Access: import data from other software
	entities within an IS; Attributes and their	tools, normalization of the spreadsheet records
	domains: I4	imported from MS Excel: I4
10.	Basics of databases (relational, object,	Microsoft Access: relationships and referential
	XML); Application MS Access software: I4	integrity: I3
11.	Methods of normalization of the relational	Microsoft Access: design of screen forms for entering,
	databases: I4	viewing and deleting data: I4
12.	Selection of software, computer and	Microsoft Access: design of various types of SQL
	network support of the new IS: I6	queries: I4
13.	Protection of information systems against	Microsoft Access: formatting reports and printouts: I4
	data loss and external harmful influences:	
	15	
14.	Specifics of information subsystems for	Training for preliminary exam: I4
	management of SW, EP and the FP inside of	
	the information system of an company;	
	Analysis of the strategic and tactical	
	elements: I2, I4, I6	
15.	Review of the possibilities of some	Coloquium: Preliminary exam: I2, I3, I4
	commercially available versions of the	
	software for management of SW, EP and FP:	
	16	

References

REFERENCES (compulsory/additional):	
Compulsory:	
Kralj, D., Upravljanje ZNR i ZOP primjenom računala, Interna elektronička skripta, 2013.	
Strahonja, V., Varga, M., Pavlić, M., Projektiranje informacijskih sustava – Metodološki priručnik, Zavod	za
informatičku djelatnost Hrvatske i INA - INFO, Zagreb, 1992.	
Roller, D., Informatički priručnik, Informator, Zagreb, 1996.	
ITdesk.Info, Microsoft Office 2010, ODRAZI, Zagreb, 2011.	
ITdesk.Info, Računalna sigurnost, CARNET, Zagreb, 2011.	
Additional:	
Fertalj, K., Kalpić, D., Projektiranje informacijskih sustava,Sveučilište u Zagrebu, FER – ZPR, 2006.	
Luić, Lj., Informacijski sustaviVeleučilište u Karlovcu, Karlovac, 2009.	
EVIZ, <u>www.zitel.hr</u> , ZITEL, Zagreb	
WebZNR, <u>www.linijakoda.hr</u> , Zagreb	

Exams for the academic year: 2018/2019

Linding for the academic yea	
Exam dates:	According to the schedule of exams for academic year 2018/2019



SYLLABUS

1. Course Instructor/Lecturer:	Damir Kralj, PhD, senior lecturer
e-mail:	damir.kralj©vuka.hr
Office hours / Consultations:	Thursdays 17.00-18.00, kab. 223
2. Course Instructor/Lecturer:	Vedran Jurac, M.Inf., instructor
e-mail:	jurac.vedran@gmail.com
Office hours / Consultations:	-



SYLLABUS

General information

Course title:	Expertise of Fire and Explosion
ISVU ¹ course code:	171402,83322
Studies in which the course is taught:	Specialist Graduate Study in Safety and Protection – Fire Safety and Protection
Course Instructor:	Zvonimir Matusinović, Ph.D., lecturer
Course assistant:	Lidija Jakšić, mag.ing.chemig., assistant
ECTS credits:	6.0
Semester of the course execution:	III
Academic year:	2018/2019
Exam prerequisites:	No prerequisites
Course aims:	Teach a student about general structure, specific contents and the most useful elements of contemporary scientific, forensic and professional praxis for investigating and determining kinds/patterns, manners, causes, conditions, circumstances, effects and consequences of fires and explosions occurrences; about professional selection and application of most appropriate scientific/forensic methods and techniques in fire/explosion cause determination in different simple and complex fire/explosion cases and investigative situations; about system of effective measures, procedures and activities for timely and skilfully avoiding typical investigative omissions, oversights and mistakes which could jeopardize reliability and credibility of the results of forensic fire/explosion cause determination; about content and manners of preparing documents for court expert testimony and opinion testimony and, finally, about court rules and usual professional praxis of presenting and defending results of an fire/explosion expertise.

Course

Course structure	Number of contact hours per week:	Number of contact hours per semester:	Student's requirements by type of teaching:
Lectures:	3	45	Lecture attendance 80%
Tutorials	2	30	Exercises attendance 100%
Practical (lab) sessions	-	-	-
Seminars:	-	-	-
Field work:	-	-	-
Other:	-	-	-
TOTAL:	5	75	

Monitoring of students' work and knowledge evaluation according learning outcomes (LO)

	LEARNING OUTCOMES	FACTORS AFFECTING THE GRADE	NUMBER OF POINTS FOR GRADING
Learning outcomes	LO1: List and explain role of all fields, branches and kinds of forensic sciences, different kinds of professions, handicrafts and skills especially useful for researching, testing and determining possible evidence of all most probable kinds/patterns, manners, causes, conditions, circumstances, effects and consequences of fires and explosions occurrences.	Appropriate choice and use of adequate kinds of forensic sciences, professions, handicrafts and skills in student's case study analysis	A) Quality of seminar paper: 80 (maximum
	LO2: Recognize possible characteristic fire/explosion scene circumstantial and physical	Quality of seminar paper, oral case study	number of points)
	evidence in damaged or destroyed residential or	presentation, and	pomosj

1 ISVU – Information System of Higher Education Institutions in Croatia



SYLLABUS

		· · · · · · · · · · · · · · · · · · ·	
	public buildings and recommend appropriate kinds, techniques and purposes of testing of that evidence <i>in situ</i> and/or in forensic laboratory.	individual activity of students during case study critical analysis	
	LO3: Recognize possible characteristic fire/explosion scene circumstantial and physical evidence in damaged or destroyed industrial buildings, process plants and process units and recommend appropriate kinds, techniques and purposes of testing of that evidence <i>in situ</i> and/or in forensic laboratory.	possible characteristic rcumstantial and physical or destroyed industrial ts and process units and e kinds, techniques and nat evidence <i>in situ</i> and/or Quality of seminar paper, oral case study presentation, and individual activity of students during case study critical analysis	
	LO4: Recognize possible characteristic fire/explosion scene circumstantial and physical evidence in damaged or destroyed kinds of passenger and goods transport vehicles/objects and recommend appropriate kinds, techniques and purposes of testing of that evidence <i>in situ</i>		Quality of oral case study presentation, and activity during case study presentations
	 LI5: Recognize possible characteristic fire/explosion scene circumstantial and physical evidence of wood and wildland fires or fires in agricultural areas, and recommend appropriate kinds, techniques and purposes of testing of that evidence <i>in situ</i> and/or in forensic laboratory. LO6: Search for information/data in available professional and scientific data bases, and formulate, publicly present and defend results of his expertise about (un)determined fire/explosion cause, manner, conditions, circumstances, effects 	Quality of seminar paper, oral case study presentation, and individual activity of students during case study critical analysis Quality of seminar paper, oral case study presentation, and individual activity of students during case	of other students: 20 (maximum number of points)
Alternatively knowledge evaluation (L01 - L06)	and consequences of the occurrence. Final exam: LO1 – LO6	study critical analysis	Total: 100 points
Students' competences:	Student will be able to classify fields, branches and k of professions, handicrafts and skills which can be for researching, testing and determining poss kinds/patterns, manners, causes, conditions, circu fires and explosions occurrences. They will be also able to discover and recognize po scene circumstantial and physical evidence in dat buildings, transport vehicles, vessels, wood and wi kinds, techniques and purposes of testing of the laboratory, and to formulate, publicly present and fire/explosion cause, manner, conditions, circumst occurrence.	especially useful or cruc ible evidence of all r mstances, effects and co ossible characteristic of a maged or destroyed diff ldland fires, to recomme e evidence <i>in situ</i> and/ defend results of their e	ially important nost probable onsequences of fire/explosion Ferent kinds of nd appropriate for in forensic expertise about

Prerequisites for course approval (lecturer's signature)	Student's lecture and exercises attendance
Prerequisites for taking exams:	Lecturer's signature
Grading scale:	 (According to the Regulations on student assessment of Karlovac University of Applied Sciences, Article 9, paragraph 5) 90 to 100 points – excellent (5) (A) 80 to 89.9 points – very good (4) (B) 65 to 79.9 points – good (3) (C) 60 to 64.9 points – sufficient (2) (D) 0 to 59.9 points – fail (1) (E)



SYLLABUS

ECTS structure						
contact hours, rela	ECTS credits allocated to the course reflect the total burden to the student during adoption of the course content. Total contact hours, relative gravity of the content, effort required for exam preparation, as well as, every other possible burden are taken in account.					
Attendance (active participation)	(active Seminar Composition Presentation Practical Case study critical analysis					
1,0	3,0	-	0,5	- 1,0 am Other -		
Independent work	Project	Written Exam	Oral Exam			
0,5	-	_	1,0			

Overview of the course topics/units and its' learning outcomes

	Lectures topics/units and learning outcomes:	Tutorials topics/units and learning outcomes:
1	Methods and techniques in contemporary scientific, forensic and other professional praxis of investigating and determining kinds/patterns, manners, causes, conditions, circumstances, effects and consequences of fires and explosions occurrences: LO1	Case study and critical analysis of results and used methods and techniques in a case of investigation and determination of possible kind/pattern, manner, cause, conditions, circumstances, effects and consequences of fire occurrence in a typical kind of residential building: LO2 and LO6
2	Fields, branches and kinds of forensic sciences, different kinds of professions, handicrafts and skills which can be especially useful or crucially important for researching, testing and determining possible evidence of all most probable kinds/patterns, manners, causes, conditions, circumstances, effects and consequences of fires and explosions occurrences: LO1	Case study and critical analysis of results and used methods and techniques in a case of investigation and determination of possible kind/pattern, manner, cause, conditions, circumstances, effects and consequences of gas explosion occurrence in a typical kind of residential building: LO2 and LO6
3	Overview of kinds and general investigative possibilities of most often used methods and techniques in contemporary forensic chemistry, biochemistry, chemical engineering and technology, pyrotechnology, thermodynamics, ballistics, electrotechnics, electronics, mechanical engineering, civil engineering, medicine, toxicology, ecology etc., for performing forensic analysis of investigative relevant kinds, shapes and patterns of physical and circumstantial evidence at fire/explosion scene and in forensic lab: LO1	Case study and critical analysis of results and used methods and techniques in a case of investigation and determination of possible kind/pattern, manner, cause, conditions, circumstances, effects and consequences of fire or gas explosion occurrence in a typical kind of small handicraft buildings: LO2 and LO6
4	Possible specific forensic issues and methods/techniques for expert fire or explosion cause investigation in the cases of typical kinds of residential and small handicraft buildings: LO2 and LO6	Case study and critical analysis of results and used methods and techniques in a case of investigation and determination of possible kind/pattern, manner, cause, conditions, circumstances, effects and consequences of fire occurrence in a typical kind of hotel, hostel, college/students' boarding-house or night club: LO2 and LO6
5	Possible specific forensic issues and methods/techniques for expert fire or explosion cause investigation in the cases of typical kinds of public buildings for trading, tourism, culture, amusement and sport: LO2 and LO6	Case study and critical analysis of results and used methods and techniques in a case of investigation and determination of possible kind/pattern, manner, cause, conditions, circumstances, effects and consequences of fire occurrence in a typical kind of department store or a kind off city market centre: LO2 and LO6



SYLLABUS

-		
6	Possible specific forensic issues and methods/techniques for expert fire or explosion cause investigation in the cases of typical kinds of public buildings for education, health and social care: LO2 and LO6	Case study and critical analysis of results and used methods and techniques in a case of investigation and determination of possible kind/pattern, manner, cause, conditions, circumstances, effects and consequences of fire occurrence in a typical kind of building for health or social care: LO2 and LO6
7	Possible specific forensic issues and methods/techniques for expert fire or explosion cause investigation in the cases of some typical kinds of industrial buildings, process plants and process units (operations) in oil, petrochemical and pharmaceutical industry: LO3 and LO6	Case study and critical analysis of results and used methods and techniques in a case of investigation and determination of possible kind/pattern, manner, cause, conditions, circumstances, effects and consequences of fire and/or explosion occurrence in a typical kind of industrial building, process plant or process unit (operation) in oil industry: LO3 and LO6
8	Possible specific forensic issues and methods/techniques for expert fire or explosion cause investigation in the cases of some typical kinds of industrial buildings, process plants and process units (operations) in wood-processing, textile, food and alcohol beverage industry: LO3 and LO6	Case study and critical analysis of results and used methods and techniques in a case of investigation and determination of possible kind/pattern, manner, cause, conditions, circumstances, effects and consequences of fire and/or explosion occurrence in a typical kind of industrial building, process plant or process unit (operation) in petrochemical industry: LO3 and LO6
9	Possible specific forensic issues and methods/techniques for expert fire or explosion cause investigation in the cases of typical kinds of passenger and goods transport vehicles, vessels and transport structures (tunnels and pipelines): LO4 and LO6	Case study and critical analysis of results and used methods and techniques in a case of investigation and determination of possible kind/pattern, manner, cause, conditions, circumstances, effects and consequences of fire and/or explosion occurrence in a typical kind of industrial building, process plant or process unit (operation) in pharmaceutical industry: LO3 and LO6
10	Possible specific forensic issues and methods/techniques for expert fire cause investigation in the cases of wood and wildland fires: LO5 and LO6	Case study and critical analysis of results and used methods and techniques in a case of investigation and determination of possible kind/pattern, manner, cause, conditions, circumstances, effects and consequences of fire and/or explosion occurrence in a typical kind of industrial building, process plant or process unit (operation) in wood-processing or in food or alcohol beverage industry: LO3 and LO6
11	Usual investigative omissions, oversights and mistakes which could jeopardize reliability and credibility of the results of fire/explosion cause determination and forensic expertise and system of appropriate measures, procedures and activities for timely avoiding them: LO1 – LO5	Case study and critical analysis of results and used methods and techniques in a case of investigation and determination of possible kind/pattern, manner, cause, conditions, circumstances, effects and consequences of fire and/or explosion occurrence in a typical kind of industrial building, process plant or process unit (operation) in textile industry: LO3 and LO6
12	Addresses and contents of world famous publicly available and internal professional data basis for forensic laboratories and for individual forensic experts: LO6	Case study and critical analysis of results and used methods and techniques in a case of investigation and determination of possible kind/pattern, manner, cause, conditions, circumstances, effects and consequences of fire or explosion occurrence in a typical kind of passenger or goods road/railway transport vehicle or transport structure (tunnel or pipeline): LO4 and LO6
13	Contemporary commercial computer software and expert systems for forensic simulation tests and for comparative	Case study and critical analysis of results and used methods and techniques in a case of investigation and determination of possible kind/pattern, manner,



SYLLABUS

	investigations and analysis of probable causes, conditions and cases of fire/explosion initiation, development, dynamics, effects and consequences in different kinds of spaces and environments: L06	cause, conditions, circumstances, effects and consequences of fire or explosion occurrence in a typical kind of passenger or goods maritime transport, or in a typical kind of port, marina or ship repairing yard: LO4 and LO6
14	Rules, manners, means and techniques for preparing documents for court expert testimony and opinion testimony (written documents and photo, video, animated and graphic appendices of expertise about (un)determined fire/explosion cause, manner, conditions, circumstances, effects and consequences of the occurrence): LO2 – LO6	Case study and critical analysis of results and used methods and techniques in a case of investigation and determination of possible kind/pattern, manner, cause, conditions, circumstances, effects and consequences of wood or wildland fire: LO5 and LO6
15	Rules and manners of presenting and defending results of fire/explosion expertise at court: LO6	Case study and critical analysis of results and used methods and techniques in a case of investigation and determination of possible kind/pattern, manner, cause, conditions, circumstances, effects and consequences of agricultural crops/plants fire: LO5 and LO6

References:


Literature (Compulsory):

- Compulsory for Croatian speaking students:
- 1) Kulišić, D. (2003). *Metodika istraživanja požara i eksplozija*, Samoizdat (Nastavnik), Zagreb.
- 2) Pačelat, R., Zorić, Z. (2003). Istraživanje uzroka požara, Zavod za istraživanje i razvoj sigurnosti (ZIRS), Zagreb.
- 3) Kulišić, D. (2011). The benefits from using professionally developed models of possible hazardous materials accident scenarios in crime scene investigation, Gl. 9, U: *Managing Global Environmental Threats to Air, Water and Soil Examples from South Eastern Europe*, pp. 151-186., Springer (NATO Science for Peace and Security Series C: Environmental Security). Meško, G., Dimitrijević, D. & Fields, C.B. (Eds.), Dordrecht.
- 4) Kulišić, D. (2015). Prepoznatljiva i dokazno važna obilježja praktičkih izvora energije paljenja u sklopu sustava s brojnijim i/ili složenijim požarnim i eksplozijskim opasnostima, *Zbornik radova IV. međunarodne znanstveno-stručne konferencije "Istraživački dani Visoke policijske škole u Zagrebu"*, Butorac, K. (ur.), str. 586.-612., Zagreb, 23.-24. travnja 2015., Zagreb: Visoka policijska škola MUP-a RH. (dostupno na: <u>http://www.policija.hr/211645.aspx</u>).
- 5) Kulišić, D. (2008). Indicije paleži zloporabom gorivih kapljevina, Zbornik radova "II. međunarodnog stručno-znanstvenog skupa Zaštita na radu i zaštita zdravlja" (24. 09. 27. 09. 2008., Bjelolasica), str. 405.-409. Compulsory for English speaking students:
- 1) NFPA (2014). *NFPA 921: Guide for Fire and Explosion Investigations*, National Fire Protection Association, Inc. (NFPA), Quincy (MA).
- 2) Redsicker, D.R. (1997). *Practical Fire and Arson Investigation*, 2nd Ed., CRC Press, Boca Raton (FL).
- 3) Lentini, J.J. (2006). Scientific Protocols for Fire Investigation, CRC Press, Boca Raton (FL).
- 4) DeHaan, J.D. (2007). *Kirk's Fire Investigation*, 6th Ed., Pearson Prentice-Hall, Inc., Upper Saddle River (NJ).
- 5) TWG FASI (June 2000). Fire and Arson Scene Evidence: A Guide for Public Safety Personnel (NIJ Research Report), U.S.
- Department of Justice, Technical Working Group on Fire/Arson Scene Investigation (TWG FASI), Rockville (MD).
 6) Bouquard, T.J. (2004). *Arson investigation: The Step-by-Step Procedure*, 2nd Ed., Charles C. Thomas Publisher, Ltd., Springfield (IL).
- 7) Swab, S.E. (1983). *Incendiary Fires: A Reference Manual for Fire Investigators*, Robert J. Brady Co. / Prentice-Hall Publishing and Communications Co., Bowie (MD).
- 8) Kästle, H. (1992). Brandstiftung Erkennen, Aufklären, Verhüten, Richard Boorberg Verlag GmbH & Co., Stuttgart.
- 9) FEMA/USFA (January 1993). *Basic Tools and Resources for Fire Investigators: A Handbook* (FA-127, U.S. Fire Administration/USFA), Federal Emergency Management Agency (FEMA), Washington (DC).

Exams for the academic year: 2018/2019

Regular exam dates:	According to the schedule of exams for academic year 2018/2019	
---------------------	--	--

iu					
	1. Course Instructor/Lecturer:	Zvonimir Matusinović, PhD, lecturer			
	e-mail:	zvonimir.matusinovic@vuka.hr			
	Office hours / Consultations:	According to schedule of the Department of Safety			



SYLLABUS

	and Protection
2. Course Instructor/Lecturer:	Lidija Jakšić, mag.ing.cheming., assistant
e-mail:	<u>lidija.brckovic@vuka.hr</u>
Office hours / Consultations:	According to schedule of the Department of Safety



SYLLABUS

General information

Course title:	Quality Control		
ISVU ¹ course code:	171333, 171404		
Studies in which the course is taught:	Specialist Graduate Study in Safety and Protection		
Course Instructor:	Igor Peternel, PhD, senior lecturer		
Course Assistant:	Lidija Jakšić, mag.ing.cheming.,assistant		
ECTS credits:	6,0		
Semester of the course execution:	III		
Academic year:	2018/2019		
Exam prerequisites:			
Lectures are given in a foreign language:	English		
Aims:	The aim of the course is to familiarize students with the establishment, development and application of quality system and quality control, as well with the basics in the area of quality control of the environment, and with parameters related to the quality of air, water and soils.		

Course

Course structure	Number of contact hours per week:	Number of contact hours per semester:	Student's requirements by type of teaching:
Lectures:	2	30	attendence 80%
Tutorials:	-	-	-
Practical (lab) sessions:	3	45	attendance 100%
Seminars:	-	-	-
Field work:	-	-	-
Other:	-	-	-
TOTAL:	5	75	

Monitoring of students' work, knowledge evaluation and learning outcomes

(Define exactly six learning outcomes)	LEARNING OUTCOMES (upon completion of the course the student should be able to:)	FACTORS AFFECTING THE GRADE (e.g. term paper, practical work, presentation,)	MAXIMUM NUMBER OF POINTS PER FACTOR
	I1:Define key quality and quality control concepts.	Written exam	2
	I2: Explain the concepts and definitions of air, water and soil and regulate man's behavior through the Environmental Protection Act.	Written exam	Preliminary exams/writte n exam -60 points
	I3: Explain protection against environmental pollution by analyzing air, water and soil	Written exam	Oral exam - 30 points
	I4: Understand the role of statistical methods in the quality control system and know how to apply the appropriate method	Written exam	Class attendance and activity – 10 points
	I5: Evaluation of cost-effectiveness of quality control	Written exam	To points
	I6: Organize the implementation of product quality control and quality	Written exam]

¹ ISVU – Information System of Higher Education Institutions in Croatia



SYLLABUS

	control in the industry		
Alternative formation of the grade (11 – 16)	or alternative formation of the grade: I1 Class attendence and activity 2 Preliminary exams/written exam Oral exam	- I6 10 points 60 points 30 points	TOTAL: 100 points
Students' competencies	Students will be able to understand t application and importance of quality con		


Prerequisites for course approval (lecturer's signature):	Lecture and tutorials attendance.
Prerequisites for taking exams:	Lecturer signature.
Grading scale:	 (According to the Regulations on student assessment of Karlovac University of Applied Sciences, Article 9, Paragraph 5) 90-100 - excellent (5) (A) 80 to 89.9 - very good (4) (B) 65 to 79.9 - good (3) (C) 60 to 64.9 - sufficient (2) (D) 50 to 59.9 - sufficient (2) (E) 0 to 49.9 - fail (1) (F) Students are graded during class, what forms 70% of final exam. Students who achieve 50% (35 points) and more are allowed to take the final exam. The score on final exam makes 30% of the final grade.

ECTS structure

ECTS credits allocated to the course reflect the total burden to the student during adoption of the course content. Total contact hours, relative gravity of the content, effort required for exam preparation, as well as, every other possible burden are taken in account:

Attendance (active participation)	Term paper	Composition	Presentation	Continuous assessment and evaluation	Practical work
0,5	[[[0,5
Independent work	Project	Written exam	Oral exam	Other	
		3	2		

Week	Lectures topics/units and learning outcomes:	Tutorials topics/units and learning outcomes:
1.	Introduction to the course. Quality definitions with an explanation of basic concepts. Quality system: establishing, documenting, implementing, maintaining and improving quality. Overview of Historical Development.	Introduction to laboratory exercises, general instructions, laboratory protection rules.
2.	Terms and definitions related to air, water, and soil.	Sampling errors for testing samples.
3.	Environmental Protection Act. Air Protection Act. Water Act. Agricultural Land Act. Pollution of air, soil and water by technological processes.	Measurement errors and sample testing.



SYLLABUS

4.	The relationship between human and environmental protection regulated by the Law.	Examination of physical water quality indicators (visual color determination, determination of odor, temperature of air and water).
5.	Quality Management Principles. Quality system elements. External and internal quality control.	Determination of chemical water quality indicators: determination of pH of the water (determination of acidity using indicators, determination of pH with pH meter).
6.	Input control, interoperability control, final control.	Determination of chemical water quality indicators: Determination of electrical conductivity.
7.	Quality Control Methods.	Chemical water analysis: determination of water hardness (determination of carbonate hardness, determination of calcium hardness, determination of magnesium hardness, determination of total hardness)
8.	Quality Costs and Quality Cost Analysis.	Determination of chemical water quality indicators: determination of chloride.
9.	Statistical methods of qualification control.	Determination of chemical water quality indicators: determination of sulfate.
10.	Control Diagrams. Interpretation of control charts.	Determination of the amount of organic matter in water.
11.	Quality management system.	Determination of dissolved oxygen in water.
12.	Ensuring quality of production process. Ensuring the quality of the measurement process.	Determination of CO_2 in water, alkalinity.
13.	Applying seven basic quality improvement tools. Quality Improvement: Diagram-Cause Effect, Paret Diagram, Dispersion Diagram.	Determination of nitrite, nitrite and ammonia in water. Qualitative demonstration of carbonate in soil. Determination of pH of soil.
14.	Identify the use of other tools and methods to improve quality.	Processing of the results by statistical methods analysis.
15.	Standards and standardization.	Interpretation of test results using control charts.

References


REFERENCES (compulsory/additional):

- 1) J.M.Juran, Juran's Quality Handbook, McGraw-Hill, 1999
- 2) Z. Jurac, Otpadne vode, Veleučilište u Karlovcu, 2009
- 3) N. Popović, I. Čupor, Tehnologija zaštite okoliša, Priručnik za vježbe, Veleučilište u Karlovcu, 2011.

Exams for the academic year: <u>2018/2019</u>

Exam dates:	According to the schedule of exams for academic year 2018/2019

1. Course Instructor/Lecturer:	Igor Peternel, PhD, senior lecturer
e-mail:	igor.peternel@vuka.hr
Office hours / Consultations:	According to schedule of the Department of Safety
2. Course Instructor/Lecturer:	Lidija Jakšić, mag.ing.cheming., assistant
e-mail:	lidija.brckovic@vuka.hr
Office hours / Consultations:	According to schedule of the Department of Safety



SYLLABUS

General information

Course title:	Quality Control
ISVU ¹ course code:	38465
Studies in which the course is taught:	Specialist Graduate Study in Safety and Protection
Course Instructor:	Igor Peternel, PhD, senior lecturer
Course Assistant:	Lidija Jakšić, mag.ing.cheming., assistant
ECTS credits:	6,0
Semester of the course execution:	III
Academic year:	2018/2019
Exam prerequisites:	
Lectures are given in a foreign language:	English
Aims:	The aim of the course is to familiarize students with the establishment, development and application of quality system and quality control, as well with the basics in the area of quality control of the environment, and with parameters related to the quality of air, water and soils.

Course

Course structure	Number of contact hours per week:	Number of contact hours per semester:	Student's requirements by type of teaching:
Lectures:	2	30	attendence 60%
Tutorials:	-	-	-
Practical (lab) sessions:	3	45	attendance 100%
Seminars:	-	-	-
Field work:	-	-	-
Other:	-	-	-
TOTAL:	5	75	

Monitoring of students' work, knowledge evaluation and learning outcomes

(Define exactly six learning outcomes)	LEARNING OUTCOMES (upon completion of the course the student should be able to:)	FACTORS AFFECTING THE GRADE (e.g. term paper, practical work, presentation,)	MAXIMUM NUMBER OF POINTS PER FACTOR
	I1:Define key quality and quality control concepts.	Written exam	
	I2: Explain the concepts and definitions of air, water and soil and regulate man's behavior through the Environmental Protection Act.	Written exam	Written exam -60 points
	I3: Explain protection against environmental pollution by analyzing air, water and soil	Written exam	Oral exam - 30 points
	I4: Understand the role of statistical methods in the quality control system and know how to apply the appropriate method	Written exam	Class attendance and activity – 10 points
	I5: Evaluation of cost-effectiveness of quality control	Written exam	
	I6: Organize the implementation of	Written exam	

¹ ISVU – Information System of Higher Education Institutions in Croatia



SYLLABUS

	product quality control and quality control in the industry		
Alternative	or alternative formation of the grade: I1	- I6	TOTAL: 100
formation of the grade (I1 – I6)	Class attendence and activity 2 Preliminary exams/written exam Oral exam	10 points 60 points 30 points	points
Students' competencies	Students will be able to understand t application and importance of quality con		inderstand the

Prerequisites for course approval (lecturer's signature):	Lecture and tutorials attendance.
Prerequisites for taking exams:	Lecturer signature.
Grading scale:	 (According to the Regulations on student assessment of Karlovac University of Applied Sciences, Article 9, Paragraph 5) 90-100 - excellent (5) (A) 80 to 89.9 - very good (4) (B) 65 to 79.9 - good (3) (C) 60 to 64.9 - sufficient (2) (D) 50 to 59.9 - sufficient (2) (E) 0 to 49.9 - fail (1) (F) Students are graded during class, what forms 70% of final exam. Students who achieve 50% (35 points) and more are allowed to take the final exam. The score on final exam makes 30% of the final grade.

ECTS structure

ECTS credits allocated to the course reflect the total burden to the student during adoption of the course content. Total contact hours, relative gravity of the content, effort required for exam preparation, as well as, every other possible burden are taken in account:

Attendance (active participation)	Term paper	Composition	Presentation	Continuous assessment and evaluation	Practical work
0,5					0,5
Independent work	Project	Written exam	Oral exam	Other	
[]		3	2	[]	

Week	Lectures topics/units and learning outcomes:	Tutorials topics/units and learning outcomes:
1.	Introduction to the course. Quality definitions with an explanation of basic concepts. Quality system: establishing, documenting, implementing, maintaining and improving quality. Overview of Historical Development.	Introduction to laboratory exercises, general instructions, laboratory protection rules.
2.	Terms and definitions related to air, water, and soil.	Sampling errors for testing samples.
3.	Environmental Protection Act. Air Protection Act. Water Act. Agricultural Land Act. Pollution of air, soil and water by	Measurement errors and sample testing.



SYLLABUS

	technological processes.		
4.	The relationship between human and environmental protection regulated by the Law.	Examination of physical water quality indicators (visual color determination, determination of odor, temperature of air and water).	
5.	Quality Management Principles. Quality system elements. External and internal quality control.	Determination of chemical water quality indicators: determination of pH of the water (determination of acidity using indicators, determination of pH with pH meter).	
6.	Input control, interoperability control, final control.	Determination of chemical water quality indicators: Determination of electrical conductivity.	
7.	Quality Control Methods.	Chemical water analysis: determination of water hardness (determination of carbonate hardness, determination of calcium hardness, determination of magnesium hardness, determination of total hardness)	
8.	Quality Costs and Quality Cost Analysis.	Determination of chemical water quality indicators: determination of chloride.	
9.	Statistical methods of qualification control.	Determination of chemical water quality indicators: determination of sulfate.	
10.	Control Diagrams. Interpretation of control charts.	Determination of the amount of organic matter in water.	
11.	Quality management system.	Determination of dissolved oxygen in water.	
12.	Ensuring quality of production process. Ensuring the quality of the measurement process.	Determination of CO ₂ in water, alkalinity.	
13.	Applying seven basic quality improvement tools. Quality Improvement: Diagram-Cause Effect, Paret Diagram, Dispersion Diagram.	Determination of nitrite, nitrite and ammonia in water. Qualitative demonstration of carbonate in soil. Determination of pH of soil.	
14.	Identify the use of other tools and methods to improve quality.	Processing of the results by statistical methods analysis.	
15.	Standards and standardization.	Interpretation of test results using control charts.	

References

REFERENCES (compulsory/additional):

1) J.M.Juran, Juran's Quality Handbook, McGraw-Hill, 1999

- 2) Z. Jurac, Otpadne vode, Veleučilište u Karlovcu, 2009
- 3) N. Popović, I. Čupor, Tehnologija zaštite okoliša, Priručnik za vježbe, Veleučilište u Karlovcu, 2011.

Exams for the academic year: 2018/2019

Exam dates:	According to the schedule of exams for academic year 2018/2019			

1. Course Instructor/Lecturer:	Igor Peternel, PhD, senior lecturer
e-mail:	igor.peternel@vuka.hr
Office hours / Consultations:	According to schedule of the Department of Safety
2. Course Instructor/Lecturer:	Lidija Jakšić, mag.ing.cheming., assistant
e-mail:	lidija.brckovic@vuka.hr
Office hours / Consultations:	According to schedule of the Department of Safety